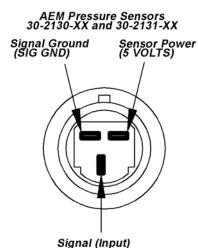


Instruction Manual P/N 30-2130-XXX Pressure Sensors

The model **30-2130-XXX** family of pressure transducers is specifically designed for pressure measurements in automotive systems. The mechanical connection is 1/8" Male NPT. Each sensor comes with a mating connector plug and pin kit.

KIT CONTENTS											
Part Number	Sensor	Connector Kit	-4 Adapter	3/16" Hose Barb							
30-2130-15	15 PSIa (1 Bar)	Included	Included	Included							
30-2130-30	30 PSIa (2 Bar)	Included	Included	Included							
30-2130-50	50 PSIa (3.5 Bar)	Included	Included	Included							
30-2130-75	75 PSIa (5 Bar)	Included	Included	Included							
30-2130-100	100 PSIg	Included	Included	NA							
30-2130-150	150 PSIg	Included	Included	NA							
30-2130-500	2130-500 500 PSIg		Included	NA							
30-2130-1000	1000 PSIg	Included	Included	NA							
30-2130-2000	2000 PSIg	Included	Included	NA							



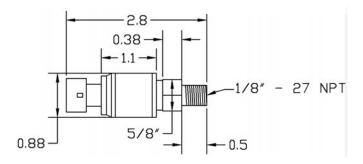
Signal (Input)
Pinout Shown Looking At Sensor

Specifications:

Accuracy: +/- 1% FS Temp Error: +/- 1% FS Operating Temp: -40 to 105C Burst Pressure: 3 X FS Supply Voltage: 5V +/- 0.5V Supply Current: < 6 mAResponse Time: < 1 mS Vibration: 20G Sinusoidal Weight: < 85 Grams Body Material: 3041 Wetted Material: 316L 1/8"NPT Male Mechanical Connection: **Electrical Connection:** Packard 3-Pin

Electrical Termination:

Signal Ground: Tap to Sensor/Signal Ground on EMS or AQ1 Sensor Power: Tap to Sensor Power +5V on EMS or AQ1 Signal: Connect to MAP/Input Channel on EMS or Input 1-8 on AQ1



AEM Performance Electronics

2205 126th Street Unit A, Hawthorne, CA. 90250 Phone: (310) 484-2322 Fax: (310) 484-0152 http://www.aemelectronics.com Instruction Part Number: 10-2130 Rev B © 2011 AEM Performance Electronics

IMPORTANT!

The terminals are "Pull to Seat" meaning you must feed the wire through the connector housing **BEFORE** you crimp on the terminals. The wire is then pulled back into the housing and the terminal locks in place. The terminal cannot be inserted or removed from the rear (wire side entry) of the housing. See Figure 1. Below




Figure 1. Connector Assembly Showing Pull to Seat Terminal

VOLTAGE OUTPUT

Voltage	30-2130-15	30-2130-30	30-2130-50	30-2130-75	30-2130-100	30-2130-150	30-2130-500	30-2130-1000	30-2130-2000
Range	-14.7-0.3 PSIa	-14.7-15.3 PSIa	-14.7-35.3 PSIa	-14.7-60.3 PSla	0-100 PSIg	0-150 PSIg	0-500 PSIg	0-1,000 PSIg	0-2,000 PSIg
0.5	-14.7	-14.7	-14.7	-14.7	0	0	0	0	0
0.75	-13.763	-12.825	-11.575	-10.013	6.25	9.375	31.25	62.5	125
1	-12.825	-10.95	-8.45	-5.325	12.5	18.75	62.5	125	250
1.25	-11.888	-9.075	-5.325	-0.637	18.75	28.125	93.75	187.5	375
1.5	-10.95	-7.2	-2.2	4.05	25	37.5	125	250	500
1.75	-10.013	-5.325	0.925	8.738	31.25	46.875	156.25	312.5	625
2	-9.075	-3.45	4.05	13.425	37.5	56.25	187.5	375	750
2.25	-8.138	-1.575	7.175	18.113	43.75	65.625	218.75	437.5	875
2.5	-7.2	0.3	10.3	22.8	50	75	250	500	1000
2.75	-6.263	2.175	13.425	27.488	56.25	84.375	281.25	562.5	1125
3	-5.325	4.05	16.55	32.175	62.5	93.75	312.5	625	1250
3.25	-4.388	5.925	19.675	36.863	68.75	103.125	343.75	687.5	1375
3.5	-3.45	7.8	22.8	41.55	75	112.5	375	750	1500
3.75	-2.513	9.675	25.925	46.238	81.25	121.875	406.25	812.5	1625
4	-1.575	11.55	29.05	50.925	87.5	131.25	437.5	875	1750
4.25	-0.637	13.425	32.175	55.613	93.75	140.625	468.75	937.5	1875
4.5	0.3	15.3	35.3	60.3	100	150	500	1000	2000

12 MONTH LIMITED WARRANTY

Advanced Engine Management Inc. warrants to the consumer that all AEM High Performance products will be free from defects in material and workmanship for a period of twelve (12) months from date of the original purchase. Products that fail within this 12-month warranty period will be repaired or replaced at AEM's option, when determined by AEM that the product failed due to defects in material or workmanship. This warranty is limited to the repair or replacement of the AEM part. In no event shall this warranty exceed the original purchase price of the AEM part nor shall AEM be responsible for special, incidental or consequential damages or cost incurred due to the failure of this product. Warranty claims to AEM must be transportation prepaid and accompanied with dated proof of purchase. This warranty applies only to the original purchaser of product and is non-transferable. All implied warranties shall be limited in duration to the said 12 month warranty period. Improper use or installation, accident, abuse, unauthorized repairs or alterations voids this warranty. AEM disclaims any liability for consequential damages due to breach of any written or implied warranty on all products manufactured by AEM. Warranty returns will only be accepted by AEM when accompanied by a valid Return Goods Authorization (RGA) number. Product must be received by AEM within 30 days of the date the RGA is issued.

Please note that before AEM can issue an RGA for any product, it is first necessary for the installer or end user to contact the AEM Performance Electronics tech line at 1-800-423-0046 to discuss the problem. Most issues can be resolved over the phone. Under no circumstances should a system be returned or a RGA requested before the above process transpires.