
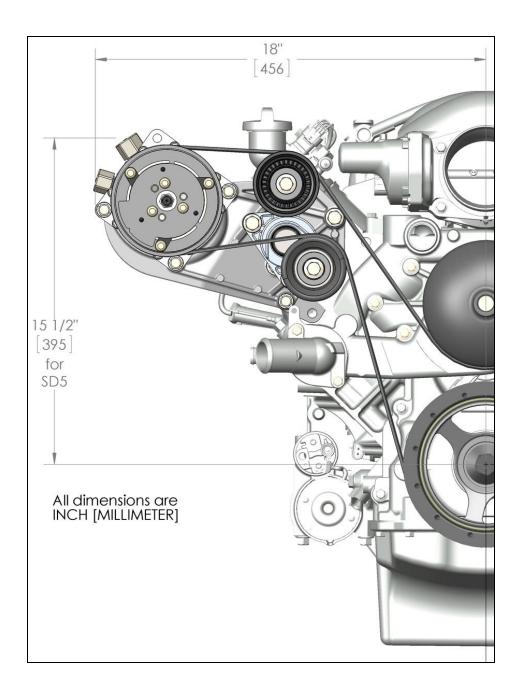


# Holley A/C Bracket System Part Number 20-141



## **Table of Contents:**

Introduction:	2
Crank Pulley Belt Alignment Determination:	3
Overview of Parts Required (but NOT included with 20-141 accessory drive system):	3
Water Pump Determination:	4
Parts List:	7
Assembly Instructions	8
Passenger's Side Bracket Installation:	8
Idler & Tensioner Installation:	9
A/C Compressor Installation:	10
Belt Routing:	11
Warranty Information	12



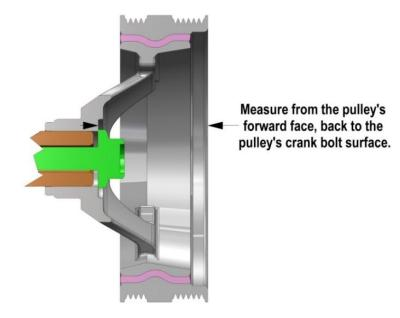
### Introduction:

Holley's accessory drive systems offer clean, economical brackets and accessories for LS engines. These accessory drives look truly at home on any LS engine as if they came from the factory this way.

Holley's complete A/C bracket systems come with virtually everything needed for installation, from the A/C compressor to the pulleys. Most LS driver's side brackets and components can be used with this kit.

The first step is to determine which belt alignment you want to proceed with. This is determined by the crank pulley and often, but not always, the water pump. If clearance to the radiator is an issue, the compact STANDARD spacing common on the Corvette may be preferred. Otherwise, it is most cost effective to retain the existing crank pulley/water pump and space the bracket and other accessories to match. **An application specific installation kit (part # 21-1, 21-2, or 21-3) is REQUIRED for this accessory drive system.** 

# **Crank Pulley Belt Alignment Determination:**



See the below chart for reference dimensions.

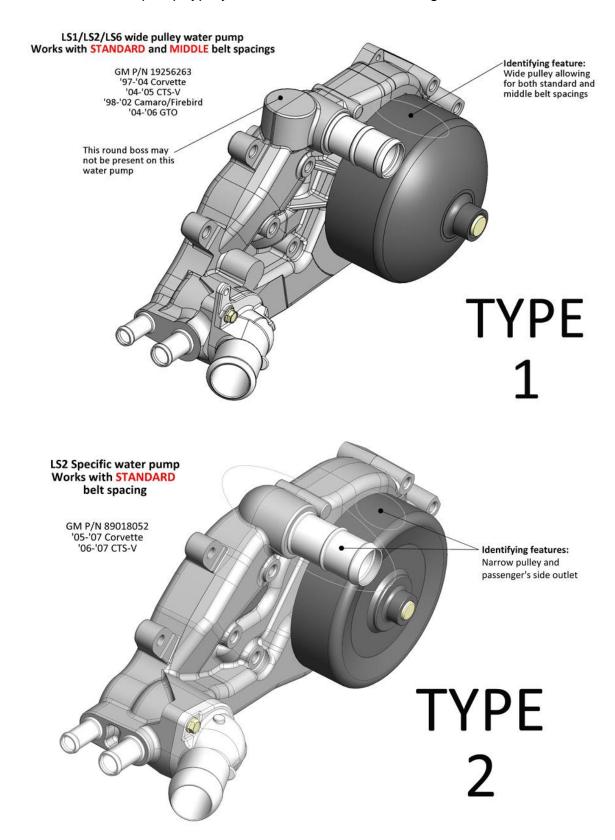
# Overview of Parts Required (but NOT included with 20-141 accessory drive system):

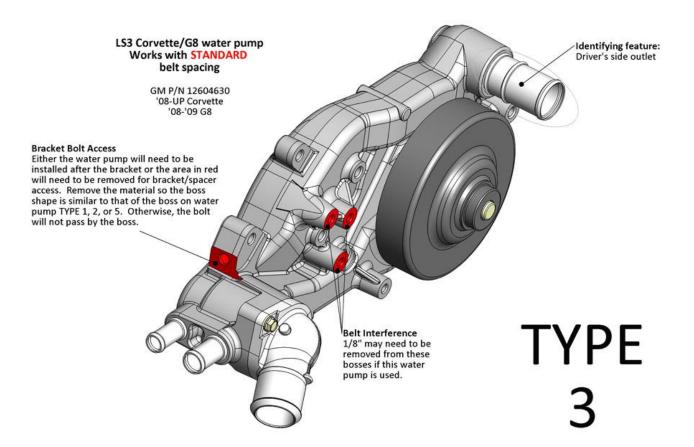
Components with specific belt alignments

Belt Alignment	LS Application	Holley Installation Kit	Crank Pulley (Reference Dimension)		Water Pump (Alignment Specific)	Original Equipment Driver's Side Bracket	
Group	(Alignment Specific)	(Alignment Specific)			GM#	GM # (Numerous)	
Standard	Corvette / CTS-V / G8	21-1	1.5"	37 MM	19256263, 89018052, or 12604630	Most LS driver's side brackets and components	
Middle	F-body / GTO	21-2	2.25"	55 MM	19256263	can be used with this kit, but only in conjunction with the corresponding alignment's	
Long	Camaro ('10-UP) / Truck (all)	21-3	3"	75 MM	19207665 or any truck WP	installation kit (21-1, 21-2, or 21-3)	

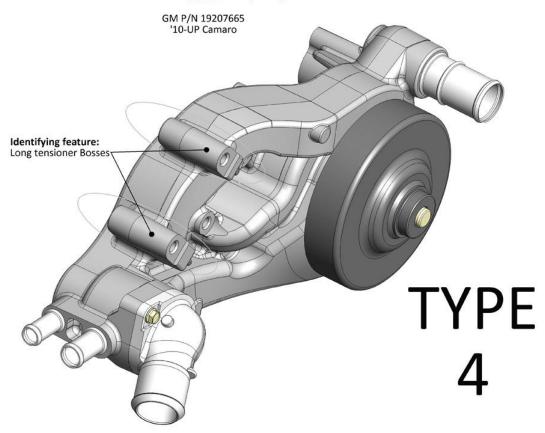
### **Water Pump Determination:**

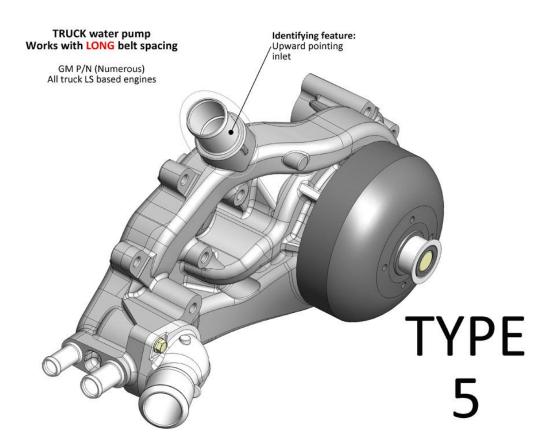
To determine which water pump type you have, refer to the following illustrations:





### LS3/L99 Camaro water pump Works with LONG belt spacing





# **Parts List:**

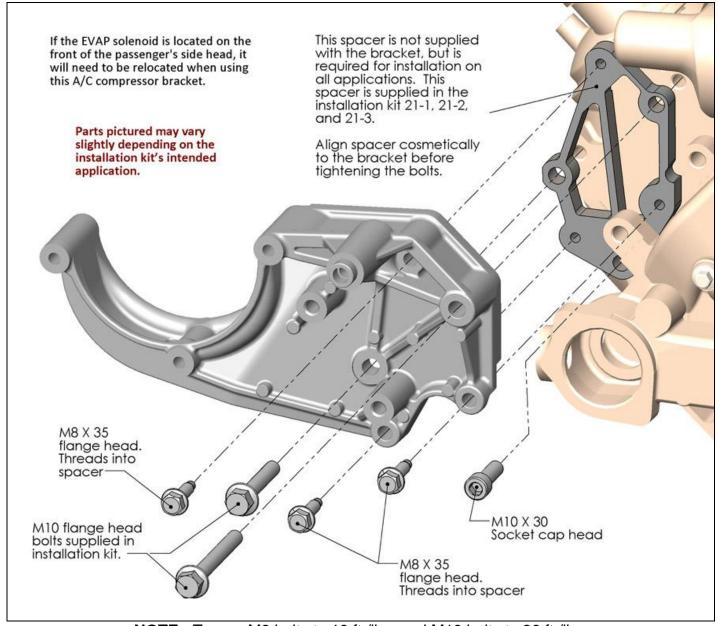
This accessory drive system requires application specific installation kit part # 21-1, 21-2, or 21-3

### Parts included with 20-141 accessory drive system (see list supplied with installation kit for additional parts):

PICTURE	QTY	DESCRIPTION	APPLICATION	
	1	SD508 A/C Compressor (P/N 199-101)	Passenger's Side Bracket	
	1	Belt Tensioner with Bolt (P/N 97-151)	Passenger's Side Bracket	
	1	Smooth Idler Pulley (P/N 97-150)	Driver's & Passenger's Side Brackets	
	1	Ribbed Idler Pulley, 68mm	Passenger's Side Bracket	
	1	Passenger's Side Bracket Assembly	A/C Compressor & Tensioner	
	1	Socket Head Cap Bolt, M10 x 1.5 x 30	Spacer to Passenger's Side Head	
	3	Flange Head Bolt, M8 x 1.25 x 35	Passenger's Side Bracket to Spacer	
	2	Flange Head Bolt, M10 x 1.5 x 35	Tensioner Assembly to Passenger's Side Bracket	
	1	Flange Head Bolt, M10 x 1.5 x 35	Idler Pulley to Passenger's Side Bracket	
	3	Flange Head Bolt, M8 x 1.25 x 125	A/C Compressor Bolts	
0	3	M10 to M8 Sleeve	A/C Compressor Front Mounting Ears	
	3	M8 Steel Spacer	Bracket to Rear A/C Compressor Ears	
	3	M8 Flange Bushing	Rear A/C Compressor Ears	
	3	Locking Nut, M8 x 1.25	Rear A/C Compressor Bolts	

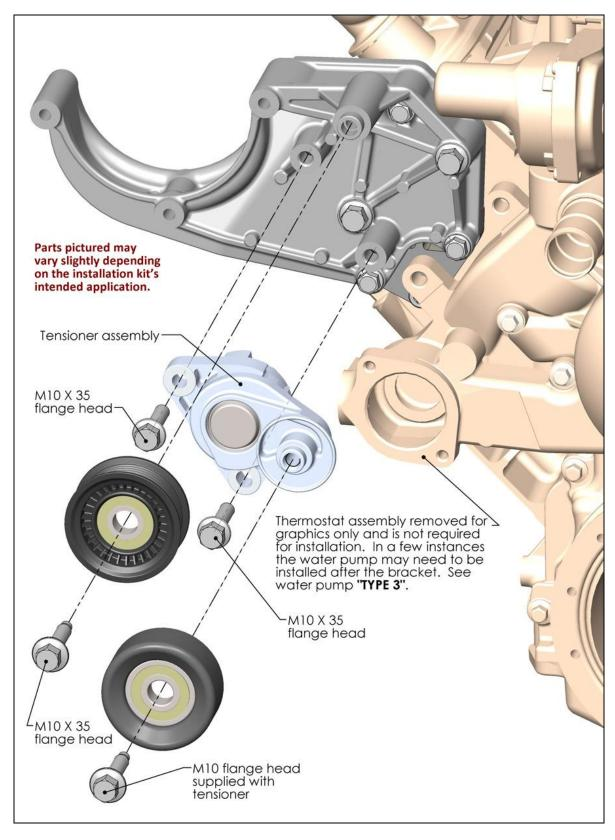
# **Assembly Instructions**

### Passenger's Side Bracket Installation:



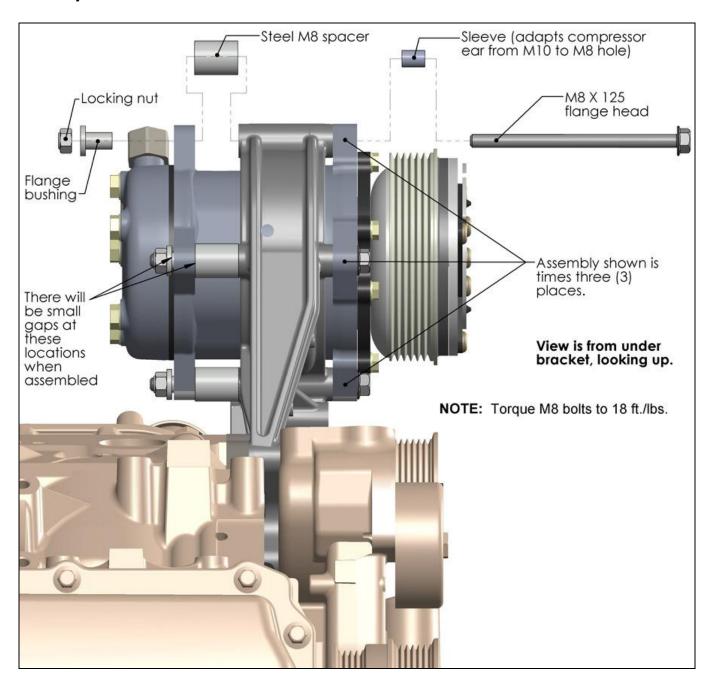
NOTE: Torque M8 bolts to 18 ft./lbs. and M10 bolts to 36 ft./lbs.

### Idler & Tensioner Installation:

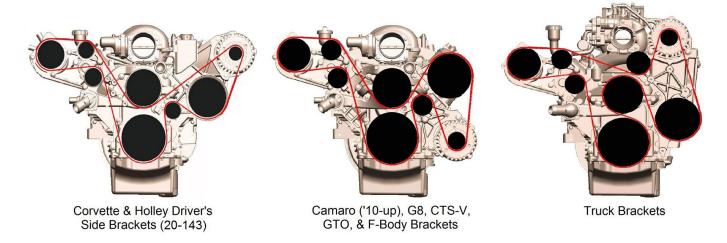


**NOTE:** Torque M8 bolts to 18 ft./lbs. and M10 bolts to 36 ft./lbs.

## A/C Compressor Installation:

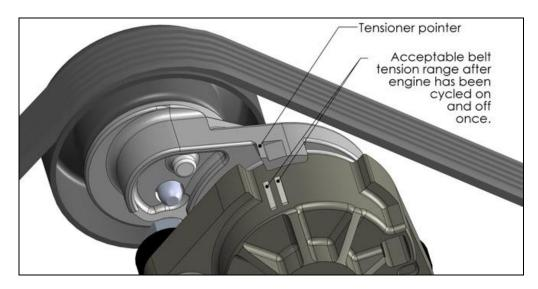


### **Belt Routing:**



**HELPFUL HINT:** When installing the belt, route around all the pulleys except the water pump pulley. While fully rotating the tensioner arm, slip the belt on the smooth water pump pulley last.

Use serpentine belt part number 6PK2554 (not included) if this A/C bracket system is used with Holley alternator and P/S complete bracket system P/N 20-143.



**NOTE:** If you are NOT using this system with P/N 20-143, you will have to measure to find the correct belt length.

To acquire this measurement, perform the following:

After all brackets and accessories are installed, route masking tape or string around the belt path. Leave the tensioner in the un-sprung position for this measurement. Mark or cut the tape/string to length and remove from the pulleys. Subtract 1 1/8" (28 mm) from the measured length to compensate for the un-sprung tensioner position. You will need to convert belt length to millimeters if measured in inches (inches  $\times$  25.4 = mm). Go to any auto parts store and ask for a 6PK0000 belt with the "0000" being the length in millimeters. For example, if you measured 2493 mm and then subtracted 28 mm, you would get 2465 mm, and the part number would be 6PK2465. Remember, if you miss on size, the driver's side idler can be moved to decrease the required belt length by 1/2".

### **Warranty Information:**

### **Holley Performance Products Limited Warranty**

All Holley Performance Products Limited Warranties are extended to the original consumer only. This Limited Warranty is not assignable or otherwise transferable. There are no warranties that extend beyond those stated herein. Holley Performance Products offers no other warranties expressed or implied beyond this Limited Warranty.

In the event of an alleged defect in material or workmanship, Holley Performance Products' responsibility is strictly limited to repair or replace the defective product. Holley has no other obligation expressed or implied. Final warranty determination will be in the sole discretion of Holley Performance Products. Holley shall not be responsible for; (a) actual or alleged labor, transportation, or other incidental charges; or (b) actual or alleged consequential or other damages incurred by use of any product of Holley Performance Products.

To initiate the warranty process, the consumer must return the alleged defective product to the place of purchase with a dated receipt and completed applicable warranty claim tag. Warranty claims will be rejected if the date of purchase cannot be established by the consumer. Do not send products directly to Holley Performance Products. Holley Performance Products assumes no responsibility for products sent directly to Holley Performance Products.

This Limited Warranty sets forth specific legal rights. The consumer may have other rights as a result of variations in state laws or provincial laws. This Limited Warranty supersedes all prior warranty statements.

### HOLLEY/FLOWTECH/HOOKER/NOS/WEIAND - NEW PRODUCT

Holley Performance Products warrants its new Holley, Flowtech, Hooker, NOS, and Weiand products to be free from defects in material and workmanship for a period of 90 days from date of purchase.

Holley Performance Products Limited Warranty specifically does not apply to products, which have been (a) modified or altered in any way; (b) subjected to adverse conditions, such as misuse, neglect, accident, improper installation or adjustment, dirt or other contaminants, water, corrosion, or faulty repair; or (c) used in other than those applications recommended by Holley Performance Products. Holley Performance Products also does not warrant, and disclaims all liability for products used in racing activities and/or applications other than those specifically recommended in the current brand catalog.

Holley limits the warranty on Metallic Ceramic Coatings to be free from defects in material and workmanship for a period of 90 days from the date of purchase. This limited coating warranty does not apply to any products which have been subjected to adverse conditions, such as high heat encountered during engine break-in or if used during any racing activity.

#### **MARINE PRODUCTS**

Holley Performance Products warrants its new marine products to be free from defects in material and workmanship for a period of 90 days from date of purchase. For the safety and protection of persons and property, all United States Coast Guard and other marine product safety installation and use requirements and recommendations must be carefully studied and applied. The above recommendations include, but are not limited to the recommendation that the installation, adjustment, and repair of Holley carburetors or other marine products must be performed only by a trained mechanic having adequate marine fuel system experience, and in strict compliance with the applicable Holley installation, maintenance, and other instructions. Failure to follow such requirements and recommendations will void this Holley Marine Limited Warranty, and Holley disclaims any responsibility and/or liability for accidents resulting from such failure.

Holley Performance Products Limited Warranty specifically does not apply to products, which have been (a) modified or altered in any way; (b) subjected to adverse conditions, such as misuse, neglect, accident, improper installation or adjustment, dirt or other contaminants, water, corrosion, or faulty repair; or (c) used in other than those applications recommended by Holley Performance Products. Holley Performance Products also does not warrant, and disclaims all liability for products used in racing activities and/or applications other than those specifically recommended in the current brand catalog.

Holley® Performance Products, Inc. 1801 Russellville Road Bowling Green, KY 42101

Technical Support: 1-866-464-6553 Phone: 1-270-781-9741 Fax: 1-270-781-9772

www.holley.com

© 2013 Holley Performance Products, Inc. All rights reserved.

199R10642 Date: 8-2-13