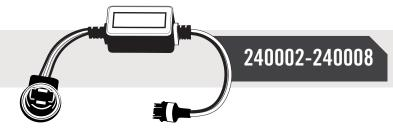
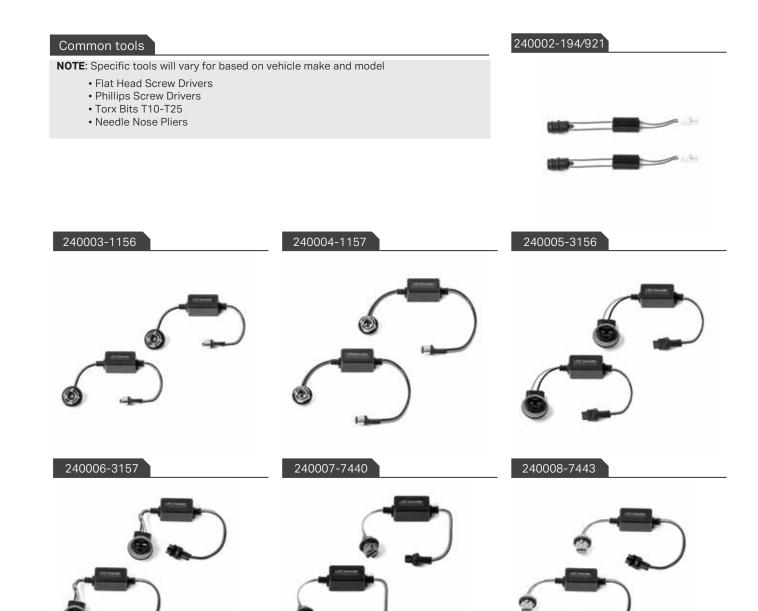


RESISTOR INSTALLATION INSTRUCTIONS

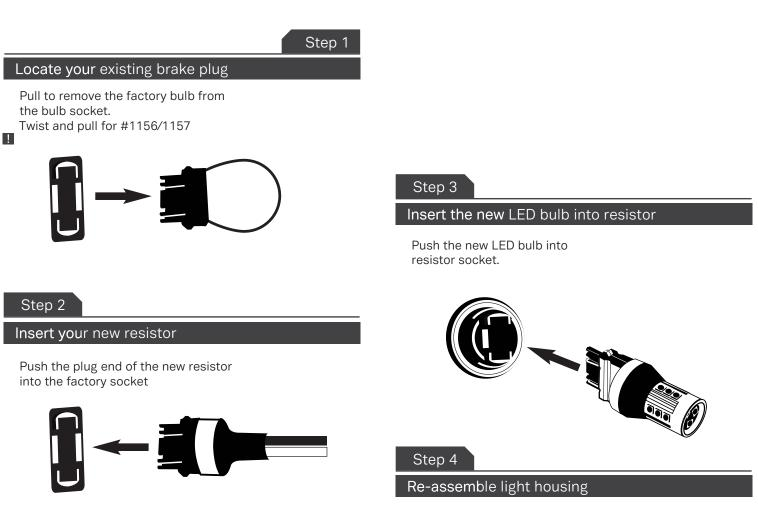


NOTE: Each part# is comprised of different plugs and sockets to accommodate your vehicle. The following instructions apply to part#'s 240002, 240003, 240004, 240005, 240006, 240008





INSTALLATION INSTRUCTIONS



Now with your new LED bulb and resistor in place insert the bulb into its original housing.

Thank you for purchasing this Putco product, see our entire line of quality products at www.Putco.com

For additional information please contact our customer service at 1-800-247-3974 or email us at Support@putco.com

PARTS INFORMATION

PART #	BULB TYPE	DESCRIPTION	JOBBER	UMAP
240002	194/921	SET OF TWO PLUG & PLAY RESISTOR KIT	\$19.78	\$23.99
240003	1156	SET OF TWO PLUG & PLAY RESISTOR KIT	\$26.81	\$32.99
240004	1157	SET OF TWO PLUG & PLAY RESISTOR KIT	\$26.81	\$32.99
240005	3156	SET OF TWO PLUG & PLAY RESISTOR KIT	\$26.81	\$32.99
240006	3157	SET OF TWO PLUG & PLAY RESISTOR KIT	\$26.81	\$32.99
240007	7440	SET OF TWO PLUG & PLAY RESISTOR KIT	\$26.81	\$32.99
240008	7443	SET OF TWO PLUG & PLAY RESISTOR KIT	\$26.81	\$32.99

