M-16450-FSORB


F-150 2015 → 2022 Super Duty 2017 → 2022

F-Series Off-Road Running Board

NO PART OF THIS DOCUMENT MAY BE REPRODUCED WITHOUT PRIOR AGREEMENT AND WRITTEN PERMISSION OF FORD PERFORMANCE PARTS  $\circledcirc$  Ford Motor Company 2020

## PRIOR TO INSTALLATION READ THESE INSTRUCTION COMPETELY For questions, Call the FORD PERFORMANCE Techline 1-800-367-3788

Please visit <a href="https://www.performanceparts.ford.com">https://www.performanceparts.ford.com</a> for warranty information





## Kit Contents:

- LH Running Board
- RH Running Board
- (12) M8 Nuts

Removal

Ford Factory Shop Manual purchase options <u>www.motorcraftservice.com</u>



M-16450-FSORB

F-150 2015 → 2022 Super Duty 2017 → 2022

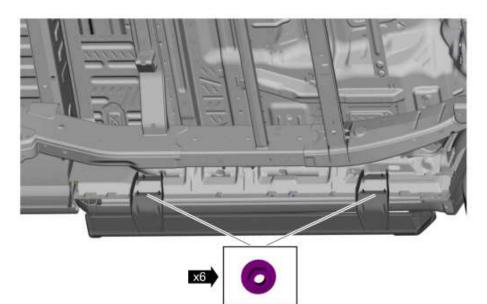
F-Series Off-Road Running Board

NO PART OF THIS DOCUMENT MAY BE REPRODUCED WITHOUT PRIOR AGREEMENT AND WRITTEN PERMISSION OF FORD PERFORMANCE PARTS © Ford Motor Company 2020


LH side shown, RH similar.

- 1. With the vehicle in NEUTRAL, position it on a hoist.

  Refer to: Jacking and Lifting Overview (100-02 Jacking and Lifting, Description and Operation).
- 2. If equipped: Remove the 6 nuts from the attachment brackets.



3. Remove the running board assembly.





Ford Factory Shop Manual purchase options <a href="https://www.motorcraftservice.com">www.motorcraftservice.com</a>


M-16450-FSORB

F-150 2015 → 2022 Super Duty 2017 → 2022

F-Series Off-Road Running Board


NO PART OF THIS DOCUMENT MAY BE REPRODUCED WITHOUT PRIOR AGREEMENT AND WRITTEN PERMISSION OF FORD PERFORMANCE PARTS © Ford Motor Company 2020

4. Install the provided running boards and fasten with provided nuts *Torque*: 17 lb.ft (23 Nm)



E360866





Front of Vehicle Arrow

Ford Factory Shop Manual purchase options <a href="https://www.motorcraftservice.com">www.motorcraftservice.com</a>