

NO PART OF THIS DOCUMENT MAY BE REPRODUCED WITHOUT PRIOR AGREEMENT AND WRITTEN PERMISSION OF FORD PERFORMANCE PARTS © Ford Motor Company 2020

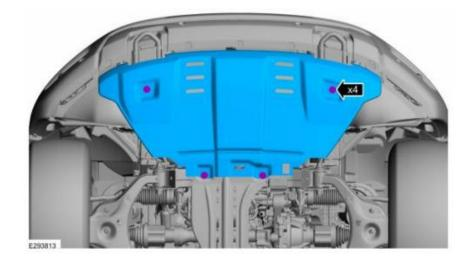
## PRIOR TO INSTALLATION READ THESE INSTRUCTION COMPETELY For questions, Call the FORD PERFORMANCE Techline 1-800-367-3788

Please visit https://www.performanceparts.ford.com for warranty information

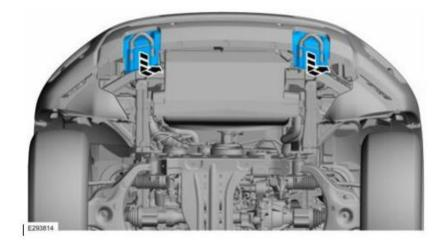
## Kit includes:

2 – Tow Hooks

- 4 Tow hook Bolts M12 x 40 (pending tow hook geomtry. See step 4)
- 1. If equipped, remove the bolts and skid plate
  - a. Torque 22 lb-ft (30 Nm)



2. If equipped, tilt back and remove the front tow hook covers



Ford Factory Shop Manual purchase options www.motorcraftservice.com

Techline 1-800-367-3788

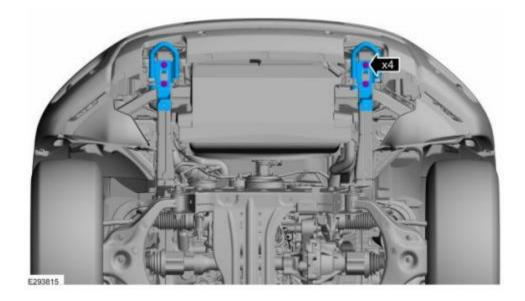
IS M-18954-RA & M-18954-RAB 04282021



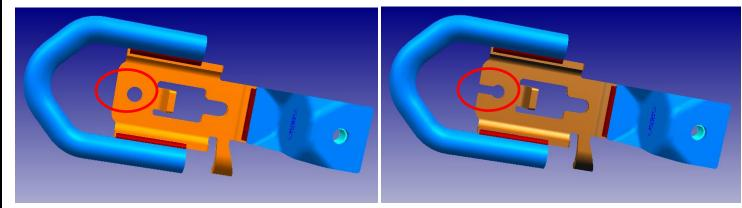
## M-18954-RA M-18954-RAB Ford Ranger 2019 $\rightarrow$ 2021 Tow Hooks

NO PART OF THIS DOCUMENT MAY BE REPRODUCED WITHOUT PRIOR AGREEMENT AND WRITTEN PERMISSION OF FORD PERFORMANCE PARTS © Ford Motor Company 2020

3. Remove the bolts and front tow hook assemblies



- 4. Install supplied tow hooks and bolts
  - a. Follow torque specifications listed below depending on supplied tow hook geometry



Re-install 4x bolts from Step 3 Torque: 62.5 +/- 9.4 Nm Install 4x bolts supplied with kit Torque: 80 +/- 12 Nm

5. Reverse procedure to re-install tow hook covers and skid plate

Ford Factory Shop Manual purchase options <u>www.motorcraftservice.com</u>

Techline 1-800-367-3788

Page 2 of 2

IS M-18954-RA & M-18954-RAB 04282021