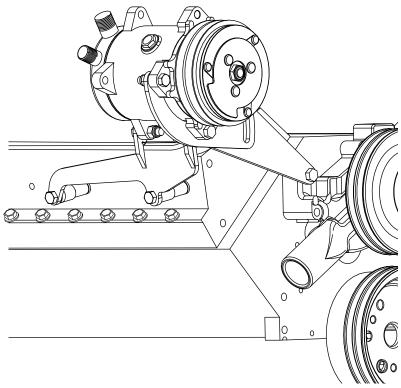


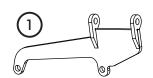
SMALL BLOCK CHEVY

S/P PASSENGER SIDE MID MOUNT
COMPRESSOR BRACKET
141200

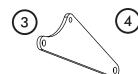


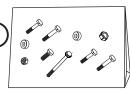
No.	QTY.	PART No.	DESCRIPTION	
1.	1	146025	BRKT SBC SP PASS SIDE MID MOUNT COMP ASM	
2.	1	146009	COMP. MNTG. BRKT.	
3.	1	146028	BRKT SBC SP FRONT MID MOUNT COMP	
4.	1	191026	HARDWARE KIT	

CHECKED BY: ______
PACKED BY: _____
DATE:











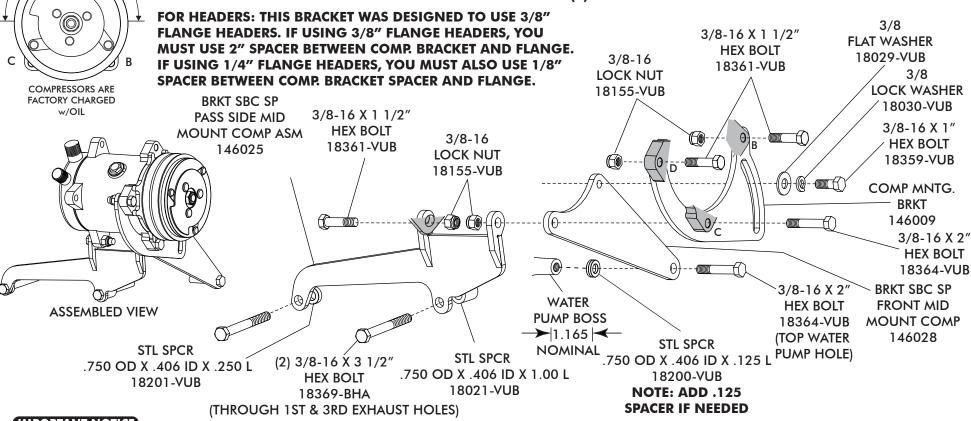
NOTE: ASSEMBLE ALL BRACKETS LOOSELY TO ENGINE BEFORE TIGHTENING BOLTS, THIS WILL ENSURE PROPER ALIGNMENT OF ALL BRACKETS.

NOTE: 58-65 CORVETTE WITH RAM HORN MANIFOLD WITH ALTERNATOR BOSS USE 1/4" SPACER IN REAR AND 1" SPACER IN FRONT.

NOTE: DROP TYPE MANIFOLD USE (2) 1" SPACERS.

WE RECOMMEND A BELT LENGTH 58-59". HOWEVER, THIS CAN VARY WITH DIAMETER OF YOUR WATER PUMP & CRANKSHAFT PULLEYS.

141200



IMPORTANT NOTICE

CENTER LINE

DO NOT CONNECT COMPRESSOR CLUTCH WIRE UNTIL SYSTEM IS BEING CHARGED w/REFRIGERANT. RUNNING COMPRESSOR WITHOUT REFRIGERANT WILL VOID WARRANTY!

- 1. WHEN MOUNTING & ADJUSTING YOUR BELT MAKE SURE THE OIL PLUG CENTERLINE DOES NOT EXCEED 90° FROM VERTICAL IN EITHER DIRECTION TO AVOID COMPRESSOR FAILURE.
- 2. VINTAGE AIR RECOMMENDS ONLY DAYCO, GATES, OR GOODYEAR BRAND REINFORCED SERIES 17 V BELTS BE USED WITH THIS COMPRESSOR. ANY USE OF LESSER QUALITY BELTS MAY CAUSE COMPRESSOR TO PERFORM IMPROPERLY.

NOTE: FAILURE TO FOLLOW THESE PROCEDURES VOIDS ALL WARRANTIES.